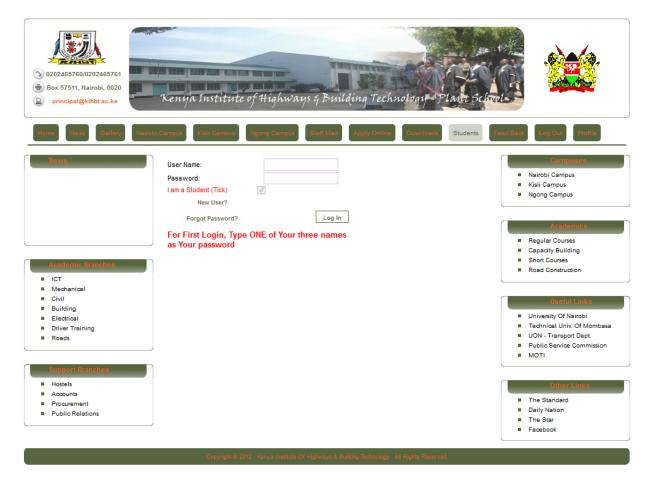
## **Online Room Reservation Manual for KIHBT students**

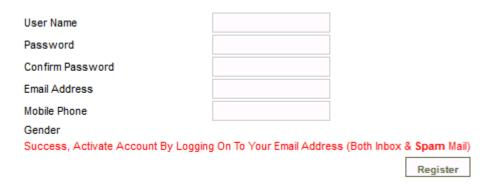
- 1. Requirements A VALID and ACTIVE EMAIL ADDRESS
- 2. Access the www.kihbt.ac.ke website and click in the "Students" menu



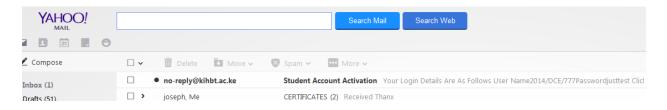
- 3. Type your Admission Number as the username and ANY of your names as the password then click "Login"
- 4. Provide the details shown below and click "Register" **NB:** You must have a valid email address

User Name	2014/DCE/777	
Password		
Confirm Password		
Email Address		
Mobile Phone		
Gender		
Password Minimum Length is 8 Characters		
	Registe	г

5. If successful, the following screen will be presented



6. Access your email



7. Open the mail from <a href="mailto:no-reply@kihbt.ac.ke">no-reply@kihbt.ac.ke</a>

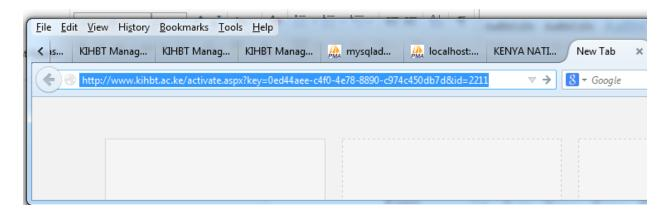


8. Click on the link as directed in the Email. If you are unable to find this mail then Check the "Spam" Mail box

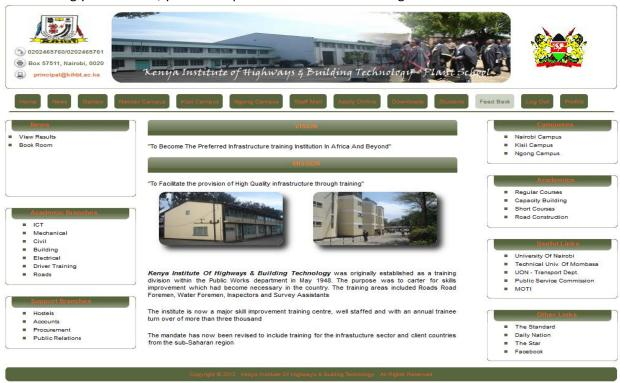
**NB:** IF the Link is not clickable, highlight is and copy the link in your browsers address bar as shown below, then press enter



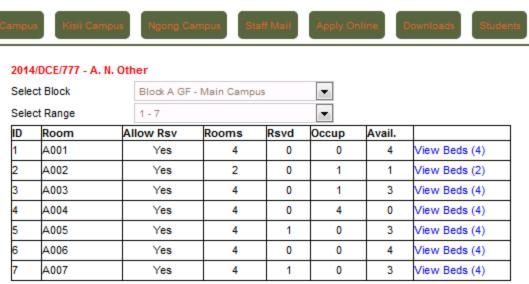
Reply, Reply All or Forward | More



9. On activating your account, you will be presented with the following screen



10. Click "Book Room" and select the block as shown below.



Diploma In Civil Engineering -TEP - Main Campus - Fee Balance Ksh: -11500

11. Click "View Beds" for the selected room to display the page shown below, then click "Reserve" against the selected bed.



- 12. Click "Reserve" to reserve the bed you wish to reserve for the Term. The reservation is valid for THREE days only. You must pay for the room within the three days.
- 13. On subsequent logins, use the password that you created that was send to your email.